

# 2.1.10.11 Description of Serra Spanish mackerel (BRS)

#### 1. Names

#### 1.a. Classification and Taxonomy

Species name: *Scomberomorus brasiliensis* (Collette, Russo & Zavalla-Camin, 1978) ICCAT species code: BRS ICCAT names: Serra Spanish mackerel (English), Serra (Spanish), Thazard serra (French).

According to Froese and Pauly (2021), the Serra Spanish mackerel is classified as follows:

- •Phylum: Chordata
- •Subphylum: Vertebrata
- •Class: Actinopterygii
- •Order: Perciformes
- •Suborder: Scombroidei
- •Family: Scombridae
- •Subfamily: Scombrinae
- •Genus: Scomberomorus
- •Species: Scomberomorus brasiliensis

# 1.b Taxonomic notes

*Scomberomorus brasiliensis* was previously identified as *Scomberomorus maculatus* from the Caribbean and the Atlantic coasts of Central and South America, so pre-1978 data are applied to the Serra Spanish mackerel (Collette and Russo, 1985).

#### 1.c Common names

List of vernacular names used by different countries according to ICCAT, FAO and Fishbase (www.fishbase.org). The list of countries is not exhaustive, and some local names might not be included. Brazil: Cavala, Cavala-pintada, Caroroca, Escalda-mar, Sarda, Serra, Serra-pina, Serra-pininga, Serrapinima, Serrinha, Sororoca. **China**, Main: 巴西馬鮫 Colombia: Carite pintado, Carrita, Carrite. Denmark: Brasiliansk kongemakrel. Estonia: Brasiilia kuningmakrell. France: Thazard serra, Thazard tacheté du Sud. French Guiana: Bonite, Maquereau. Japan: Mizutama-sawara. Martinique: Taza doré, Thazard franc. Mexico: Serra. Nicaragua: Carite pintado. Portugal: Serra-brasileira. Spain: Serra. Trinidad & Tobago: Batali, Carite, Serra Spanish mackerel. United States: Atlantic sierra, Spanish mackerel. Venezuela: Carite pintado.

# 2. Identification




Figure 1. Picture of an adult Serra Spanish mackerel (by Italo Lutz).

### Characteristics of Scomberomorus brasiliensis (see Figure 1)

Serra Spanish mackerel is a medium tuna species with a reported maximum size of 125 cm fork length (FL) (Collette and Nauen, 1983) and maximum weight of 6.7 kg (Szpilman, 2000).

### Colour:

- Body silvery on sides with the presence of several rows of yellowish bronze round spots
- Number of spots increases with the fish growth, 20 cm FL with 30 spots; 50 and 60 cm with 45 and 60 spots.
- The anterior part of the first dorsal fin is black or dusky as well as the pectoral fin; pelvic and anal fins are light.

# External:

- Body entirely covered with small scales.
- Snout much shorter than rest of the head.
- Gillrakers on first arch: 1-3 on upper limb; 9-13 on lower limb; usually 13-15 total.
- First dorsal fin with 17-18 spines (rarely 19); second dorsal with 15-19 (usually 17-18), followed by 8-10 finlets (usually 9).
- Anal fin with 16-20 rays (usually 18-19) followed by 7-10 finlets (usually 8).
- Pectoral fin with 21-24 rays (usually 22-23), fairly short, 3.6 to 5.9% of the FL.
- Lateral line progressively descends to the midline on caudal peduncle.
- Inter-pelvic process short and bifid.

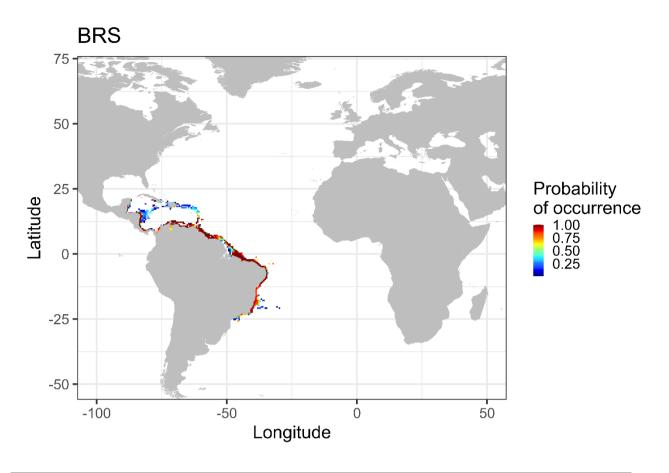
#### Internal:

- Swim bladder absent.
- A total of 47-49 vertebrae, 19-21 in the precaudal area and 27-29 in the caudal.
- Intestine with two folds and three limbs.

### 3. Distribution and population ecology

### 3.a Geographical distribution

Serra Spanish mackerel is distributed in the Western Atlantic along the Caribbean and Atlantic coasts of Central and South America, from Belize to Rio Grande do Sul (Brazil) (Figure 2).



**Figure 2.** Native spatial distribution map for Serra Spanish mackerel based on data available on aquamaps.org website. Distribution range colours indicate degree of probabilities of occurrence.

# 3.b Habitat preferences

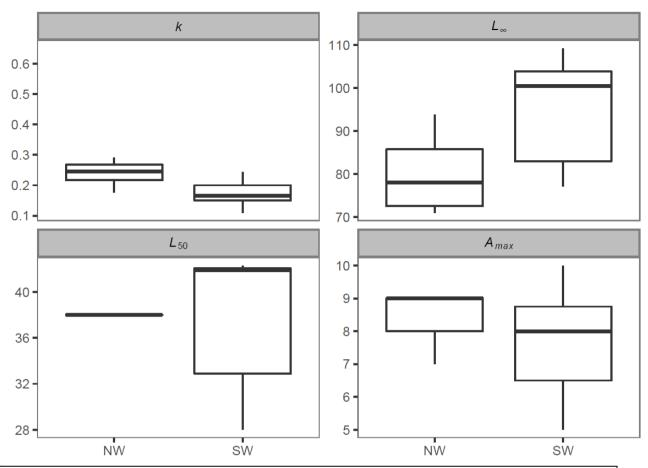
This species is an epipelagic and neritic fish, commonly found on rocky coasts, islands, and open beaches (Collette and Nauen, 1983; Lima *et al.*, 2021).

#### **3.c Migrations**

Serra Spanish mackerel does not migrate extensively, however, it carries out some seasonal and reproductive related movements. For example, this species spawns from October to April in Venezuelan waters and then migrates to Trinidad, peaking in abundance from May to September (Sturm, 1978). On the Brazilian coast, when migrating for reproduction or to feed, it becomes a target for fisheries (Santo, 2012; Chaves *et al.*, 2021). According to Santo (2012), *S. brasiliensis* follows the migration of sardines from the families Clupeidae and Engraulidae, direction north-northeast Brazil, between October and May. In Northeastern Brazil, there are two proposals regarding species movement: a species' migratory circuit, which may exceed 300 nautical miles (Batista and Fabré, 2001), and small-scale displacements in large areas (Collette *et al.*, 2011). However, on the coast of Paraná (South Brazil), there are continuous landings throughout the year, indicating the stock's permanency in the area and small-scale fishery availability (Chaves *et al.*, 2021).

#### 4. Biology and life history parameters

For this manual and species, two stocks unit areas, previously defined by ICCAT for data collection and management purposes, were considered to summarize results: Southwest Atlantic (SW) and Northwest Atlantic (NW). Aspects of the biology of Serra Spanish mackerel for both Northwest and Southwest Atlantic are available and, overall, for K, L $\infty$ , L<sub>50</sub> and Tmax, estimates between areas may not be considered similar (**Figure 3**).



**Figure 3.** Life history parameters for Serra Spanish mackerel by ICCAT area. Von Bertalanffy body growth coefficient(k), Von Bertalanffy asymptotic length  $(L\infty)$ , length at 50% maturity  $(L_{50})$ , Maximum Age (Amax, years). Fork Length in cm.

# 4.a Growth

Estimates of growth parameters for the Serra Spanish mackerel date back to the 60s. The most recent estimates are for the Southwest area (Nóbrega and Lessa, 2009). No recent estimates are available for the Northwest Atlantic. Overall, growth parameters may differ between males and females. Females have slower growth and higher asymptotical length in all cases. The maximum ages reported are similar between the Northwest (9 years) and Southwest (10 years) Atlantic (Nomura, 1967; Sturm, 1978).

Growth parameters		-						
L∞	K	to	Tmax	Area	Country	Reference	Sex	Method
		-				Nóbrega and Lessa,		
95.7	0.15	0.212	8	SW	Brazil	2009	All	Otoliths
10010	0 1 1 4	-	0	CIV.	D 1	Nóbrega and Lessa,	F 1	0.11.1
10918	0.114	0.414	8	SW	Brazil	2009 Nóbrega and Lessa,	Females	Otoliths
79.52	0.189	0.384	8	SW	Brazil	2009	Males	Otoliths
107	0.21	-1.39	10	SW	Brazil	Nomura, 1967	All	Otoliths
102.6	0.16	-0.13	10	SW	Brazil	Nomura, 1967	Females	Otoliths
96.38	0.10	-0.15	9	SW	Brazil	,	Males	Otoliths
90.38	0.2	-0.05	9	5 W	Trinidad and	Nomura, 1967	wates	Otontins
73	0.29	-0.55	9	NW	Tobago	Sturm, 1978	All	Otoliths
,0	0.22	0.000	-	1	Trinidad and	G: 10 <b>7</b> 0		Otoninis
83	0.23	-0.74	7	NW	Tobago	Sturm, 1978	Females	Otoliths
					Trinidad and	Sturm, 1978		
71	0.26	-0.73	9	NW	Tobago	Sturin, 1978	Males	Otoliths
106.7	0.16	-	6	SW	Brazil	Ximenes, 1981	All	Otoliths
101.9	0.176	-	6	SW	Brazil	Ximenes, 1981	Females	Otoliths
81.6	0.243	-	5	SW	Brazil	Ximenes, 1981	Males	Otoliths
		-						Size-
77.16	0.65	0.102	6.5	SW	Brazil	Chaves et al., 2021	All	Frequency
					Trinidad and	T 11 T10 1000	<b>-</b> 1	Size-
93.81	0.1765	-	-	NW	Tobago	Julien-Flüs, 1988	Females	Frequency
100.48	0.11	-	-	SW	Brazil	Morales-Nim, 1989	All	Otoliths

**Table 1.** Growth parameters (L $\infty$  in cm, K in y-1, to in y) and Tmax (years) for Serra Spanish mackerel (L $\infty$  in cm, K in y-1, to in y). NW – Northwest Atlantic. SW – Southwest Atlantic.

#### 4.b Length-Weight relationship

Published length-weight relationships are only available for the Southwest Atlantic and are shown in Table 2.

Equation	N	FL range (cm)	Sex	Area	Country	Reference
W=0.00001 x FL <sup>2.9465</sup>	428	$\approx 116$ - 680	All	SW	Brazil	Nóbrega et al., 2009
W=0.0159 x FL <sup>2.81</sup>	786	16-830	All	SW	Brazil	Nomura, 1967
W=0.000053 x FL <sup>2.69</sup>	49	-	All	SW	Brazil	Chaves <i>et al.</i> , 2021
W=0.000005 x FL <sup>3.011</sup>	230	pprox 410 - 750	All	SW	Brazil	Silva et al., 2005

Table 2. Published length-weight relationships for Serra Spanish mackerel. SW – Southwest Atlantic.

#### 4.c Conversion factors

There is a lack of information on this topic.

# 4.d Reproduction

• Spawning

Most estimates provided for the Serra Spanish mackerel, either in the Northwest and Southwest, are within the tropical Atlantic (approximately between 9° N and 3° S). In these cases, spawning takes places throughout the year, but mainly between October and March (Table 3). In northeastern Brazil, spawning appears to take place in a sequential manner: in Natal the spawning season is from March-June (Chellappa et al., 2010), whereas in Maranhão, spawning occurs from October to March (Batista and Fabré, 2001). According to Fonteles-Filho (1988), in Ceará, Northeast Brazil, Serra Spanish mackerel spawns on the continental shelf, probably between depths of 15 and 36 m, or between 10 and 30 m from the coast. Recently, for the first time, Chaves et al. (2021) reported the spawning cycle for S. brasiliensis, which is from October to June, peaking from January to March.

# ICCAT MANUAL

**Table 3.** Period of main spawning activity for the Serra Spanish mackerel off the Atlantic Ocean (grey). NW – Northwest Atlantic; SW – Southwest Atlantic.

Location	J	F	М	Α	М	J	J	А	S	0	Ν	D	Reference
AT-NW (Venezuela)													Bashirullah, 1990
AT-SW (Brazil)													Batista and Fabré, 2001
AT-SW (Brazil)													Lima et <i>al.</i> , 2007
AT-NW (Trinidad Tobago)													Sturm, 1978
AT-SW (Brazil)													Chaves et al., 2021
AT-SW (Brazil)													Chellappa et al., 2010
AT-SW (Brazil)													Gesteira and Mesquita, 1976

• *Maturity* 

Length at first maturity estimates available for Southwest Atlantic Serra Spanish mackerel vary between 31.25 and 42.10 cm FL (Lima *et al.*, 2007; Nóbrega *et al.*, 2009). In South Brazil, more recently, Chaves *et al.* (2021), estimated  $L_{50}$  at 44.6 cm FL. For the Northwest Atlantic, a single estimate is available (38 cm FL, Bashirullah, 1990). Age at first maturity varies between 1.4 (Chaves *et al.*, 2021) and three years (Nóbrega *et al.*, 2009). Average generation length across the species range has been estimated between five and seven years (Collette *et al.*, 2011).

• Sex ratio

The sex ratio is unbalanced with a predominance of males in Northeast Brazil (Lima *et al.*, 2007; Nóbrega *et al.*, 2009), but of females in the South of the country (Chaves *et al.*, 2021).

• Fecundity

Absolute and relative fecundity for Serra Spanish mackerel in Northeast Brazil (SW Atlantic) were estimated at 871,523 oocytes and 952 oocytes per gram of fish weight (Lima *et al.*, 2007). Gesteira (1972) estimated absolute and relative fecundity for the species at 2,047,000 and 1,892 eggs per gram of individual weight, respectively, for the State of Ceará, also in Northeastern Brazil. Recently, in South Brazil, individual fecundity was estimated by Chaves *et al.* (2021) and varied between 34,484 (410 mm FL) and 390,786 oocytes (650 mm FL), progressively increasing with FL and ovary weight.

#### 4.e First life stages

• Eggs and larvae

Eggs and larvae are pelagic (da Cunha et al., 2020) and no further information on this topic is available.

Recruitment

This species present prolonged spawning and recruitment in South Brazil (Chaves et al., 2021)

#### 4.f Diet

Serra Spanish mackerel have strong, compressed, triangular or knife-like teeth (Collette *et al.*, 1978). This species feeds mainly on fishes, shrimps, and cephalopods. On the northeast coast of Brazil, the diet mainly consists of *Opisthonema oglinum* (thread herring), jacks, half-beaks, grunts, and anchovies (Collette and Nauen, 1983; Nóbrega, 2002).

# 4.g Physiology

There is a lack of information on this topic.

# 4.h Behaviour

During the juvenile phase, Serra Spanish mackerel forms large schools, mainly during the reproduction season. This species also enters tidal estuaries (Sturm, 1978; Nóbrega, 2002; Lima *et al.*, 2021).

# 4.i Natural mortality

In Northeast Brazil, M was obtained as 0.3 (Nóbrega et al., 2009)

#### 4.j Stock structure

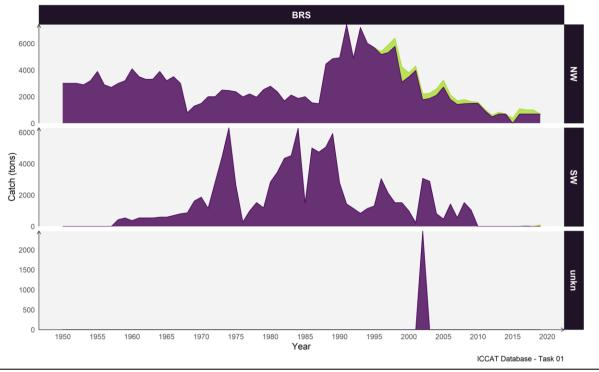
Many studies have suggested that there is a single genetic stock of the Serra Spanish mackerel in Western Atlantic. Gold *et al.* (2010) revealed a genetically discrete subpopulation of the species between the coast of Venezuela and Trinidad and Tobago, containing a small and divergent clade of four mtDNA haplotypes, probably related to recent admixture of formerly isolated subpopulations. da Cunha *et al.* (2020) observed the existence of a single genetic stock of *S. brasiliensis* between eastern Venezuela and southern Brazil, and Siccha-Ramirez *et al.* (2018) suggested the absence of any genetic structure among the local populations, despite the sampling points in the Brazilian coast, being distant of approximately 3,000 km.

### 5. Description of fisheries:

### 5.a. Catch composition

*Scomberomorus* species are caught with drift (gill) nets, trolling lines, hook lines, baited hand lines, beach seines, bamboo stake traps, set nets and various other gears, including sport gear in the charter boat industry. ICCAT annual catches reported, from 1950 to 2019, a mean landing of 8667 t. Mean landings are higher in the Northwest (5636 t) than in the Southwest Atlantic (2961 t). However, most catches are from unknown gears (**Figure 4**).

Serra Spanish mackerel is one of the most harvested marine fish species on the Brazilian coast (da Cunha *et al.*, 2020), caught mainly by gill nets (Lima *et al.*, 2007; Nóbrega and Lessa, 2009). Although recreational spearfishing in Brazil is a growing activity, its impacts are poorly understood. However a study in Bahia (Northeast Brazil), pointed to *S. brasiliensis* as one of the main species affected by this activity (Costa Nunes *et al.*, 2012). In Northeast Brazil, Serra Spanish mackerel is most frequently caught between the 10 and 50 m isobaths, although it occurs at depths of up to 100 m, mainly by gill nets, followed by the handline. In South Brazil (Paraná State), from 2017–2019, Serra Spanish mackerel occupied the third position in landings (PMAP, 2020) and, although it is landed throughout the year (as a target species and as bycatch) (Chaves and Silva, 2019), it is mainly reported during warmer months (October to March) (UNIVALI, 2013). The species is also very important in Trinidad, representing around 19% of the average annual landings by the Trinidadian artisanal fleet and 25% of the landed fish value (Gold *et al.*, 2010).



**Figure 4.** Catch distribution by gear and region of Serra Spanish mackerel in the Atlantic Ocean for 1950 to 2019 (t). purple: unknown; green: gillnets.

#### 5.b Length and age composition

In the northeast of Brazil (SW Atlantic) during the period from 1998 to 2000, specimens between 95 and 965 mm FL were caught and young individuals from 95 to 350 mm FL were frequent, mainly in February, August, and September. In terms of age, the main catches were of individuals between 0 and 2 years old. Different fishing gear caught specimens with different lengths: the gillnet captured 74.2% of the samples, with an average size of 435 mm FL; the handline was responsible for 18.2% of the individuals collected, with an average length of 518 mm FL, while the beach seine totaled 7.6% of the registered specimens and an average of 171 mm FL (Nóbrega *et al.*, 2009). In South Brazil, landings comprised individuals from 210 to 779 mm FL, mainly adults (age 1 and 2) (Chaves *et al.*, 2021).

No size data for the Serra Spanish mackerel is available in ICCAT Task 2 size data.

There are no catch-at-size or catch-at-age estimates for Serra Spanish mackerel.

#### 6. Stock assessment

There are no recent estimates of the stock status of *S. brasiliensis* in the Atlantic. During the late 90son both the North and Northeast Brazilian coast, the population was at its maximum exploitation limit (Nóbrega *et al.*, 2009, Lucena-Frédou and Asano-Filho, 2006), average annual biomass was estimated to be 4,237 t, and 35.9% of the stock was being exploited annually (Nóbrega and Lessa, 2009). Moreover, there has been a decrease of the percentage of juveniles' average length of individuals caught since the 60s. Between 1963-1986, the participation of juveniles was 8.1% (Oliveira *et al.*, 2015); between 1970-1975 the percentage increased to 14.2% of immatures captured (Fonteles-Filho, 1988). Between 1998-2000, the average length decreased from 50.3–38.2 cm total length (TL) (Nóbrega and Lessa, 2009). A stock assessment carried out in 1991 categorized this species in the waters of Trinidad as fully exploited (Henry and Martin, 1992) and, in the following decade, this species' biomass was below maximum sustainable yield (MSY) and that F was above Fmsy (Martin and Nowlis, 2004).

Using a semi-quantitative risk assessment (Productivity and Susceptibility Analysis PSA), amongst the small tunas, Serra Spanish mackerel was considered moderately vulnerable (Lucena-Frédou *et al.*, 2017). Considering the global assessment carried out by the International Union for Conservation of Nature (IUCN) in its Red List of Threatened Species, the category of Least Concerned (LC) has been assigned (see https://www.iucnredlist.org/; Collette *et al.*, 2011).

Lucena-Frédou *et al.* (2021) found that there are many knowledge gaps regarding species of small tunas, *S. brasiliensis* included. At the moment, datasets required for these "classical" stock assessments are unavailable for the Serra Spanish mackerel and "data-poor" or "data-limited" approaches are currently the most recommended. Overall, length-based methods show a more promising applicability than any other assessment methods to estimate proxies for stock status for small tunas, since collecting length measurements from a portion of the catch might be more feasible than collecting total landings data (Pons *et al.*, 2019), which are clearly underestimated in the Atlantic.

#### 7. List of references

- Bashirullah, A.K.M. 1990. Reproductive biology of Spanish mackerel, *Scomberomorus brasiliensis* Collette, Russo & Zavalla-Camin, 1978 (Pisces: Fam: Scombridae) in eastern Venezuela. Bol. Del Inst. Ocean. de Ven. 29: 91-96.
- Batista, V.S. and Fabré, N.N. 2001. Temporal and spatial patterns on serra, *Scomberomorus brasiliensis* (Teleostei: Scombridae), catches from the fisheries on the Maranhão coast, Brazil. Braz. J. of Biol. 61: 541-546.
- Chaves, P.T.C. and Silva, A.V.F. 2019. Recursos-alvo que são também bycatch, e recomendação para a gestão da pesca de emalhe no litoral do Paraná, Brasil. Rev. CEPSUL Biod. e Cons. Mar. 8: e2019001.
- Chaves, P.T.C., Birnfeld, P.O., Vaz-dos-Santos, A.M. 2021. Population dynamics of *Scomberomorus brasiliensis* from a small-scale fishery off Southern Brazil. Ocean Coast Res. 69:1-11.
- Chellappa, S., Lima, J.T.A.X., Araújo, A., Chellappa, N.T. 2010. Ovarian development and spawning of Serra Spanish mackerel in coastal waters of Northeastern Brazil. Braz. J. Biol. 70(2): 451-456. https://doi.org/10.1590/S1519-69842010005000012
- Collette, B., Amorim, A.F., Boustany, A., Carpenter, K.E., de Oliveira Leite Jr., Di Natale, A., Fox, W., Frédou, F.L., Graves, J., Hazin, F.H.V., Juan Jorda, M., Minte Vera, C., Miyabe, N., Nelson, R., Oxenford, H., Teixeira Lessa, R.P., Pires Ferreira Travassos, P.E. 2011. *Scomberomorus brasiliensis*. The IUCN Red List of Threatened Species 2011: e.T170335A675367. https://dx.doi.org/10.2305/IUCN.UK.2011-2RLTS.T170335A6753567.en. Downloaded on 01 June 2021.
- Collette, B.B. and Nauen. C.E. 1983. FAO species catalogue. Vol. 2. Scombrids of the world. An annotated and illustrated catalogue of tunas, mackerels, bonitos, and related species known to date. FAO Fish. Synop. 125(2). 137 pp.
- Collette, B.B., Russo, J.L., Zavala-Camin, L.A. 1978. *Scomberomorus brasiliensis*, a new species of Spanish mackerel from the Western Atlantic. Fish. Bull. 76(1): 273-280.
- Collette, B.B. and Russo, J.L. 1985. Morphology, systematics, and biology of the Spanish mackerels (*Scomberomus*, Scombridae). Fish. Bullet, U.S. 82: 545-692.
- Costa Nunes, J.A.C., Medeiros, D.V., Reis-Filho, J.A., Sampaio, C.L.S., Barros, F. 2012. Reef fishes captured by recreational spearfishing on reefs of Bahia State, northeast Brazil. Bio. Neotrop. 12(1): 179-185.
- da Cunha, D.B., Rodrigues-Filho, L.F.S., Sales, J.B.L., Rêgo, P., Queiroz, C., Sampaio, I., Vallinoto, M. 2020. Molecular Inferences on *Scomberomorus brasiliensis*, from the Western South Atlantic, bases on two mitochondrial genes. Front. in Marin. Sci. 7: 558902.
- Fonteles-Filho, A.A. 1988. Sinopse de informações sobre a cavala, Scomberomorus cavalla (Cuvier), e a serra, Scomberomorus brasiliensis Collette, Russo & Zavala-Camin, (Pisces: Scombridae), no estado do Ceará, Brasil. Arq. Est. Biol. Mar. Univ. Fed. Ceará. 27: 21-48.
- Froese, R. and Pauly, D. eds. 2021. FishBase. *Scomberomorus brasiliensis* Collette, Russo & Zavala-Camin, 1978. Accessed through: World Register of Marine Species at: http://www.marinespecies.org/aphia.php?p=taxdetails&id=273811 on 2021-06-04.
- Gesteira, T.C.V. 1972. Sobre a reprodução e fecundidade da serra, *Scomberomorus maculatus* (Mitchill), no estado do Ceará. Arq. Ciên. Mar. 12(2): 117-122.
- Gesteira, T.C.V. and Mesquita, A.L.L. 1976. Época de reprodução, tamanho e idade na primeira desova da cavala e serra, na costa do estado do Ceará (Brasil). Arq. de Ciên. Mar. 16: 83-86.
- Gold, J.R., Jobity, A.M.C., Saillant, E., Renshaw, M.A., 2010. Population structure of carite (*Scomberomorus brasiliensis*) in water offshore of Trinidad and northern Venezuela. Fish. Res. 103(1-3): 30-39.

- Henry, C. and Martin, L., 1992. Preliminary stock assessment for the carite fishery of Trinidad. Technical Report of the Project for the Establishment of Data Collection Systems and Assessment of the Fisheries Resources. FAO/UNDP:TRI/91/001.P.O.S. Trinidad & Tobago, 32 pp.
- Julien-Flüs, M. 1988. A study of growth parameters and mortality rates of *Scomberomorus brasiliensis* from the coastal areas of Trinidad, west Indies. 385-400 pp. In: Venema, S., Christensen, J.M., Pauly, D. eds. Contributions to tropical fisheries biology. FAO/DANIDA Follow-up Training Course on Fish Stock Assessment in the Tropics, Denmark, 1986 and Philippines, 1987. FAO Fish. Rep. Rome, (389).
- Lima, J.T.A.X., Fonteles-Filho, A.A., Chellappa, S. 2007. Biologia reprodutiva da serra, *Scomberomorus brasiliensis* (Osteichthyes: Scombridae), em águas costeiras do Rio Grande do Norte. Arq. de Cien. do Mar. 40: 24-30.
- Lima, R.S., Neto, A., Lira, A.S., Bentes, B.S., Andrade, C., Lutz, I., Eduardo, L.N., Pereira, L., Nascimento, M., Fernandes, S., Frédou, T., Oliveira, V.S., Severi, W., Lucena-Frédou, F. 2021. Fish Caught by Shrimp Fisheries in Western Tropical Atlantic. Companhia Editora de Pernambuco – CEPE. 204 pp.
- Lucena-Frédou, F. and Asano-Filho, M. 2006. Recursos pesqueiros da região norte. In: Jablonski, S., Rossi-Wongtschowski, C.L.D.B., Haimovici, M., Lessa, R.P., Martins, A., Ávila, R., Lucena-Frédou, F. eds. Programa REVIZZE – Relatório Executivo. Ministério do Meio Ambiente. Brasília, 121-152 pp.
- Lucena-Frédou, F., Frédou, T., Ménard, F. 2017. Preliminary Ecological Risk Assessment of small tunas of the Atlantic Ocean. Collect. Vol. Sci. Pap. ICCAT. 73: 2663-2678.
- Lucena-Frédou, F., Mourato, B., Frédou, T., Lino, P.G, Muñoz-Lechuga, R., Palma, C., Soares, A., Pons, M. 2021. Review of the life history, fisheries, and stock assessment for small tunas in the Atlantic Ocean. Rev. Fish Biol. Fish.
- Martin, L. and J. Nowlis, J. 2004. Report of the first annual Caribbean Regional Fisheries Mechanism (CRFM) Scientific Meeting. Surplus production model of Serra Spanish mackerel (*Scomberomorus brasiliensis*), St. Vincent and the Grenadines. In: Fisheries Division (ed.). Ministry of Agriculture, Land and Marine Resources, Trinidad & Tobago.
- Morales-Nin, B. 1989. Growth determination of tropical marine fishes by means of otolith interpretation and length frequency analysis. Aquat. Liv. Reso. 2: 241-2533.
- Nóbrega, M.F. and Lessa, R.P. 2009. Age and growth of Spanish mackerel (*Scomberomorus brasiliensis*) off the northeastern coast of Brazil. Neot. Icht. 7: 667-676.
- Nóbrega, M.F., Lucena-Frédou, F., Lessa, R., Hazin, F.H.V., Oliveira, P.G.V., Pinheiro, P.B. 2009. Espécies pelágicas, *Scomberomorus brasiliensis*. In: Lessa, R., Nóbrega, M.F., Bezerra Jr., J.L. eds. Dinâmica de Populações e Avaliação dos Estoques dos Recursos Pesqueiros do Nordeste. Martins & Cordeiro LTDA, Fortaleza. 76-89 pp.
- Nóbrega, M.F. 2002. Idade, crescimento, e avaliação de estoque da serra *Scomberomorus brasiliensis* (Teleostei: Scombridae), na plataforma continental do nordeste do Brasil. Master's thesis, Dep. of. Animal Biology, Federal University of Pernambuco. 115 pp.
- Nomura, H. 1967. Dados biológicos sobre a serra *Scomberomorus maculatus* (Mitchill), das águas Cearenses. Arq. da Est. de Biol. Mar. Univ. Fed. Ceará. 7: 29-39.
- Oliveira, M.R., Morais, A.L.S., Carvalho, M.M., Silva, A.M., Lima, J.T.A.X., Chellappa, N.T., Chellappa, S. 2015. Estratégias reprodutivas e sete espécies e peixes das águas costeiras do Rio Grande do Norte, Brasil. Holos. 6: 107-122.
- PMAP, (Projeto de Monitoramento da Atividade Pesqueira no Estado do Paraná). 2020. Banco de dados do monitoramento pesqueiro do Paraná (online). PMAP. Available at: http:propesq-pr.fundepag.br/. Accessed on 02 June 2021.

- Pons, M., Kell, L., Rudd, M.B., Cope, J.M., Lucena-Frédou, F. 2019. Performance of length-based data-limited methods in a multifleet context: application to small tunas, mackerels, and bonitos in the Atlantic Ocean. ICES Journal of Marine Science. 76(4):960–973. doi: 10.1093/icesjms/fsz004.
- Santo, R. 2012. Produtividade e rentabilidade da frota artesanal que captura serra, (*Scomberomorus brasiliensis*, Collette, Russo & Zavalla-Camin, 1978), na costa norte do Brasil. Doctorate thesis, Dep. of Fisheries and Aquatic Ecology, Federal University of Pará. 112 pp.
- Siccha-Ramirez, Z.R., Maroso, F., Pardo, B.G., Fernández, C., Martínez, P., Oliveira, C. 2018. SNP identification and validation on genomic DNA for studying genetic diversity in *Thunnus albacares* and *Scomberomorus brasiliensis* by combining RADseg and long read high throughput sequencing. Fish. Res. 198: 189-194. doi: 10.1016/j.fishres.2017.09.002.
- Silva, G.C., Leal de Castro, A.C., Gubiani, E. A. 2005. Estrutura populacional e indicadores reprodutivos de *Scomberomorus brasiliensis* Collette, Russo & Zavala-Camin, 1978 (Perciformes: Scombridae) no litoral ocidental maranhanse. Acta Sci. Biol. Sci. 27(4): 383-389.
- Sturm, M. 1978. Aspects of the biology of *Scomberomorus maculatus* (Mitchill) in Trinidad. J. Fish Biol. 13(2): 155-172.

Szpilman, M. 2000. Peixes marinhos do Brasil: guia prático de identificação. Rio de Janeiro. 288 pp.

- UNIVALI, (Universidade do Vale do Itajaí). 2013. Boletim Estatístico da Pesca Industrial de Santa Catarina Ano 2012. Itajaí, Universidade do Vale do Itajaí. 13(1): 66.
- Ximenes, M.O. 1981. Idade e crescimento da serra, *Scomberomorus brasiliensis*, no estado do Ceará (Brasil). Arq. de Ciên. do Mar.21: 47-54.